

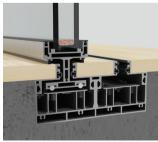




Double-track sliding door (Interlock section)



Double-track sliding door (Dynamic threshold)



Invisible threshold detail

Schueco AS PD 70.NI

Panorama design sliding system

The Schueco panorama design sliding system with its floor-to-ceiling glazing allows natural light to flood your home. The system offers a combination of a slim interlock section and a concealed outer frame that creates an uninterrupted view from the inside to the outside. The system meets the highest performance requirements and is easy to use.

Slim profiles

A 19 mm and 25 mm interlock profile width not only offers your home an elegant look, but it is also built for high-structural stability to handle tall and wide openings.

Concealed frames

The system allows room-height glass with large vent widths and leaving a pure panorama view.

Unique dynamic threshold

The new Schueco sliding system AS PD 70.NI boasts a patented threshold design that automatically raises to maintain flush threshold at the bottom and side outer frames.

Overlapping interlock

The system provides the same slim face width even for a two-track-four-shutter typology.

Multiple design configurations

Multiple typologies and thresholds help to personalise new-build homes and renovation.

Integrated handle

Custom-engineered handle that is a seamless extension of the system, with optimised grip and ease of use.

Invisible threshold

Get a seamless transition between the inside and outside floor, with the new invisible threshold.

Elegance with performance



Unrestricted views

The combination of fully concealed frames and slim profiles of 19 / 25 mm provides unobstructed sightlines.



Abundant daylight

Large glass panels allow natural light to flood your home improving your health and well-being.



Unique barrier-free threshold

An integrated dynamic-threshold option provides a seamless transition from the inside to the outside.

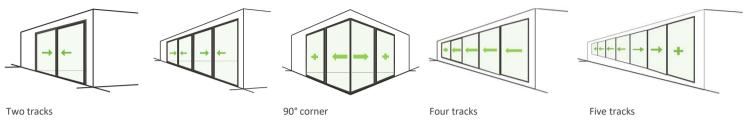


Smooth operation

Precision, high-quality rollers and easy-to-grip integrated handles make even the large vents easy to operate.







System data


Max. 3000mm Vent width Max. 4500 mm Vent height 19 mm / 25 mm Interlock face width **14 – 40 mm** Glass thickness

Upto 500 kg Vent weight

and many more possibilities...

Schueco certified performance

Tested as per ASTM and European standards













The Schueco advantage

An integrated design, materials and service approach to deliver the highest global standards to your home



Design rigor & philosophy

Each system from Schueco brings 70 years of global experience in structural detailing and design innovation.



High-performance materials & processes

High-EPDM-content gasket with peroxide curing technology, integrated drainage system, and custom brush seal, all contribute to best-in-class air, water, wind and acoustic performance.



Accessory specifications & testing

Engineered, high-quality materials designed for smooth operation, corrosion resistance and durablity with meticulous testing of all components, ensure consistent long-term performance.



Last-mile training and support

Schueco provides in-depth techinical and hands-on training to the fabricator partners and certify them to deliver outstanding buildings.

Schueco - System solutions for windows, doors and façades

Schueco products are extensively used all over the world and meet the highest requirements of design, comfort, security and energy efficiency. Headquartered in Bielefeld, the Schueco Group has more than 6,330 employees worldwide and strives to be the industry leader in terms of technology and service today and in the future. The company is active in more than 80 countries and works together with over 40,000 fabricators, developers, architects and investors.



SCAN ME

Registered office, Mumbai

Schueco India Private Limited WeWork Chromium, Office No. 01A104, JVLR, Raje Sambhaji Nagar, Andheri (East), Mumbai, Maharashtra - 400 076 Phone: +91 22 678 689 89

Regional office, Bangalore

Schueco India Private Limited Unit No.201, August Center BBMP Khatha No. 937/138 & 139/38/1 Kempe Gowda International Airport Road, Yelahanka, Bangalore - 560 064 Phone: +91 80 666 989 89

Regional office, New Delhi

Schueco India Private Limited Office number 318, Tower B DLF Towers, Jasola, New Delhi - 110 025 Phone: +91 11 694 089 89