sсн巡со

Aluminium furniture systems



BE BOLD! Combinations that take your fancy · **THAT'S SMART** Multifunctional shelving systems · **PLEASING TO THE TOUCH** Handle systems for every style



Ideas bring rooms to life.

Our lifestyles are changing. Today's lifestyles are characterised by flexibility, different ways of thinking, playing with new ideas, and spontaneity. This is accompanied by the awareness of true values such as quality, sustainability and focusing on the essentials.

Our living spaces are changing. In the mornings, it's a place to work; at lunch, it's a place to eat. Today a living room, tomorrow a home office. The kitchen has become the centre point for our daily lives, while even the bathroom is taking on a new importance, becoming a place to relax.

Our working environments are changing. Coworking spaces encourage teamwork and wellbeing at work. Sofas and cafeterias are making their way into offices.

All these changes are setting new benchmarks for furniture – the more flexible, the better. With its endless application and combination options, Schüco Openstyle, for example, focuses on these new values of transparency, openness and spontaneity. Then there's Schüco Smartcube, a truly unique shelving system in terms of flexibility. The product concept is both simple and complex, as are the stand systems which bear the weight of every table and piece of furniture. Be inspired by the countless possibilities for designing your individual space!

Your Schüco team

Contents

Room design system

6

Schüco Openstyle room design system



Sliding door system

12 MST sliding door system

14 MST handle profiles, frame profiles and guide tracks

16 MST accessories

16 MST floor tracks



Shelf systems

18

Schüco Smartcube shelving system



22 Schüco Smartframe shelving system

24 Schüco Mandeo shelving system

26 Schüco Ilumacube shelving system

HIGHLIGHT



Stand systems

28 Schüco Cone stand system 30 Schüco Frame stand system

32 Schüco Stair furniture leg

32 Plinth system

Handle systems

34 Schüco Divaro design cover



36 Handlebars



40 Concealed handlebars

40 Handle recess

42 Recessed handles



Frame systems

44 Glass frame systems



46 Glass frame profiles – bonded panes

46 Edge and front frame profiles

Midway and wall systems

48 Schüco Kreativo wall system 50 Midway system 16

52 Midway system 4-18

52 Panel system

54 Schüco Groove hanging rail

54 Schüco Groove wall attachment profile

56 Accessories for midway and wall systems



System components

58 Schüco Spaceline drawer organiser



60 Schüco Tara storage recess



62 Lighting profile

62 CD and DVD rack

64 Connecting profiles for worktops


64 Carcase corner cleat profiles

66 Ventilation grille

66 Roller shutter systems

Schüco Openstyle room design system

The new open-plan







What does inspiration mean?

Something new, unusual or creative. Focusing on the essentials. Bringing form and function together in harmony. Schüco Openstyle is the perfect product for creative, individual room design. The system is flexible, light, transparent and can be used anywhere, providing endless inspiration for new lifestyles and interior designs.

Schüco Openstyle room design system

Combinations that take your fancy

Schüco Openstyle works in any living space. In the kitchen, it's a practical midway system or it separates the utility room, while in the bathroom it can partition the shower area, or provide attractive screening in a dressing room. The range of designs and number of accessories make for countless combinations, free design and customised use.



Benefits

- High design variety
- Flexible use
- Designed for 16 and 19 mm panel material
- Can be used as a fixed or moving unit
- Custom division with bars is possible







Room design system

Schüco Openstyle room design system

Functional flair



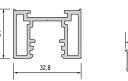
One concept, countless possibilities. The basic components of Schüco Openstyle are compatible with the Schüco Interior Systems sliding door system and open up countless possible uses. The system provides everything a contemporary office needs, with maximum functionality and a comfortable working environment.



The office is the new living room

Schüco Openstyle room design system







008664 Cover strip

26



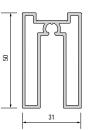
008656

Handle

24

008673 Mounting rail 008677 Frame, top / bottom

31



008683

Frame under roller fitting



008687 Bar




MST sliding door system

Just keeps running ... and running ... and running



The sliding door system operates with barely a sound as it divides up spaces, creates new rooms or is fitted to wardrobes – whatever your lifestyle requires. It can be used in alcoves and sloping areas. The infills can be customised, with or without bars.

Sliding door system



13 Sliding door system

MST handle profiles, frame profiles and guide tracks

Perfect in every respect

The handle and frame profiles complete the outstanding quality of the sliding door system, with technical perfection in an elegant design. Doors run along the guide tracks softly and almost noiselessly.

Benefits

- Smooth operation due to the top guide rollers
- Quiet operation thanks to self-centring track guide
- Possible door sizes of 2.00 m x 3.00 m (W x H)
- Possible door weights up to 100 kg
- System can be extended as required



MST handle profiles





008317 Handle profile C

008436 Handle profile C Basic

30,6

 $\frac{008370}{\text{Handle profile BAL}}$



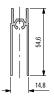
008391 Handle profile brush seal BAL



008442 Handle 20 C



MST frame and bar profiles



35,2

008314 Frame profile, bottom

008439 Frame profile, top

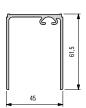


14,8



 $\frac{008364}{\text{Bar profile}}$

MST guide tracks

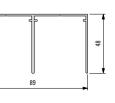


008353 Guide track, single

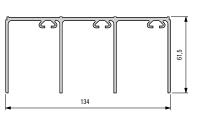


008397 Guide track, single

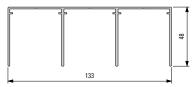
008350 Guide track, double



008387 Guide track, double



 $\frac{008340}{\text{Guide track, triple}}$



 $\frac{008393}{\text{Guide track, triple}}$



MST accessories

Making life even easier



Brush seal carrier in the guide track protects against dirt and dust.

Roller carriage in the guide track – higher load-bearing capacity and smooth operation.

Rebate gasket – shock absorber for the rebate on the frame profile.

Soft closer – can be used for door widths from 540 mm (from 930 mm on both sides). It slows down the door, draws it in and holds it in position.

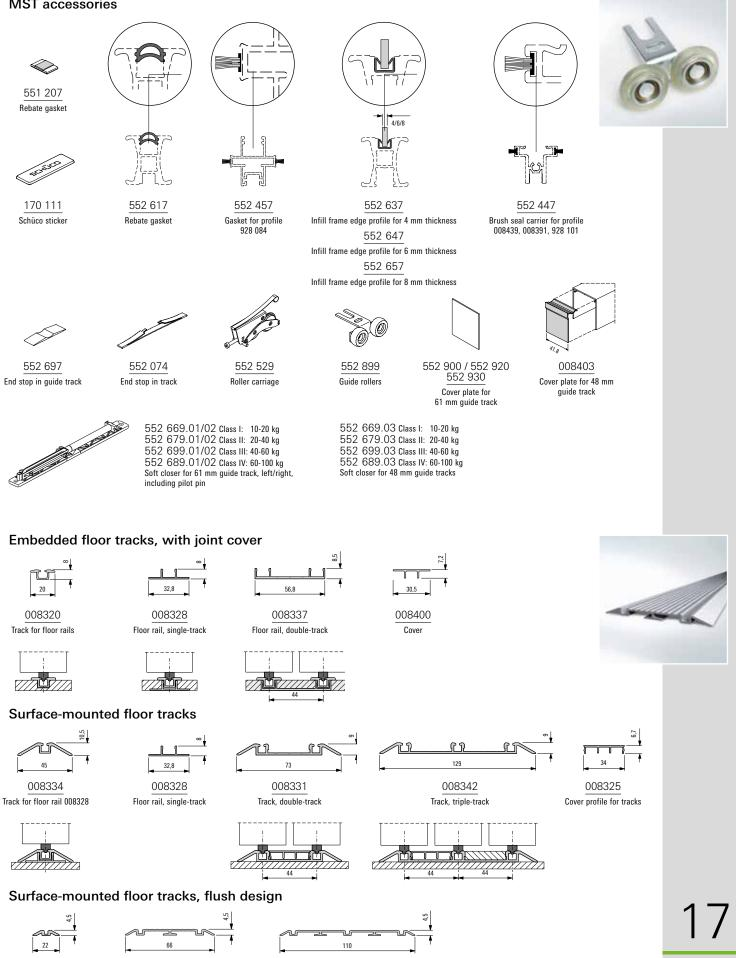
MST floor track

Unobtrusive style

The discreet floor tracks are available as an embedded or surface-mounted version. The right choice depends on the type of floor covering. The surface-mounted track with flush design is perfect for stone and timber floors, as it has a surface area of just 4.5 mm. With multiple tracks, discreet joint covers or the respective flooring conceal any areas of unevenness at the cut edges of the flooring.

Sliding door system

MST accessories



Track, single-track, flush, for bonding







*No end stop possible

Sliding door system

Schüco Smartcube shelving system

Much more than just a shape

A small, smart cube which offers plenty of creative freedom – cubes can be placed next to each other, on top of one another, on the wall, integrated in existing furniture or simply surface mounted. Schüco Smartcube works well anywhere – in the office, living room and kitchen, or wherever it is needed.



With an extremely wide range of possible uses, Schüco Smartcube can define an entire room design and add visual highlights – elegantly on the wall, integrated in the kitchen, and as single pieces of furniture such as a free-standing shelf or coffee table. The possibilities are endless.





Products and systems with wonderful use of materials are presented at raumprobe, the largest exhibition for construction products and new materials, in their own "miraculous materials" section. For these new spaces, we were looking for a system which can showcase the range of different materials in a grand frame. The requirements were varied: flexibility and a large number of configuration options, a slimline look and high stability. The system is designed as a space-defining structure and should not be too obtrusive (as it is supposed to frame the exhibits and not steal the show). There were also requirements for smart functions such as integrated lighting, sliding units and storage. We struck gold with Schüco Smartcube, which promised to fulfil everything we were looking for. When we were setting up, we were also impressed by the precision and perfect preconfiguration. We now have a new display shelf to showcase our materials, the simplicity of which impresses both us and our visitors. The Smartcube has quickly become a real talking point.

Hannes Bäuerle, raumprobe



19 Shelf systems

Schüco Smartcube shelving system

One for all





Smartcube is everywhere

A sophisticated product concept lays the foundations for an unbeatable system which is unrivalled in terms of its flexibility – so simple yet so complex.

Benefits

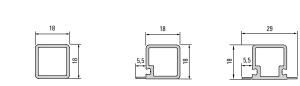
- Modular, flexible use
- Available in stainless steel and anodised black
- Side parts are pre-assembled
- Simple handling by means of packed sets
- Wide selection of corner cleats means the maximum number of options are possible
- Versatile accessories available







Shelf systems



008583

Strut with support

Schüco Smartcube shelving system

008598 Strut





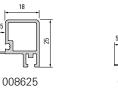
550 557

End cap, right

008634 Strut with support Both sides

550 547

End cap, left



Strut for sliding door, top

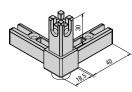
008629 Strut for sliding door, bottom



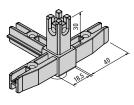




565 326 Corner joint, 2-sided

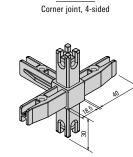


565 386 Corner joint, 3-sided, with adjustable foot



565 396

Corner joint, 4-sided, horizontal with adjustable foot

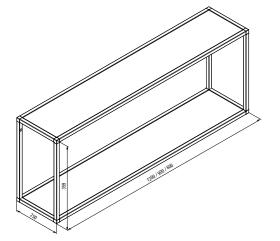


Q K

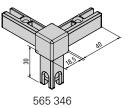
565 356

565 406 Corner joint, 2-sided, with adjustable foot

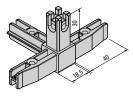
565 376 Corner joint, 5-sided







Corner joint, 3-sided



565 366 Corner joint, 4-sided horizontal

Schüco Smartframe shelving system

Combination is key

Ideas are welcome. Schüco Smartframe provides the framework for endless possibilities for use and arrangements. The basic structure is made up of elegant aluminium frames that are available in two sizes and which support the shelves.

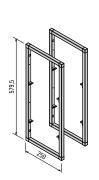
Benefits

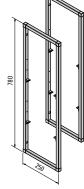
- Modular, flexible use
- Available in stainless steel and anodised black
- Multiple kits can be combined





Schüco Smartframe shelving system





928 515 Kit for 580 mm side component

<u>928 623</u> Kit for 780 mm side component



Schüco Mandeo shelving system

The infinite shelving system



The Schüco Mandeo shelving system uses a simple principle to offer a number of design options. Robust aluminium profiles are used in this eye-catching frame system that enhances every living space. It provides additional storage space, showcases favourite pieces and is the perfect organisation system. Its design can be customised and extended as required.

Individual frames can be combined for a flexible arrangement and look. They can then be attached to the wall, freestanding, or a combination of the two. There are virtually no limits.

The robust shelving frames are available in black and anodised stainless steel, forming the basis for a custom design. When combined with the various finishes and colours of the shelves, they create a design feature that suits any taste and lifestyle.

24 Shelf systems

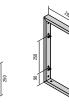
Schüco Mandeo shelving system





912 406

Frame 250 mm



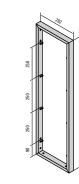
912 407

Frame 500 mm



912 408

Frame 750 mm



<u>912 409</u> Frame 1000 mm

<u>912 410</u> Frame 1950 mm



25

Schüco Ilumacube shelving system

Light in its most beautiful form



We want to showcase our personalities through the things we love – especially during these times when we are mostly at home. We like to show favourite pieces, items with personal value, and things that are important to us. With Ilumacube, Schüco sets the stage for these open areas with continuous lighting in front of the carcase.The kitchen becomes a personal, inviting space, while the hidden lighting creates atmosphere, for easy living.

Kristina Meyer, byform produktdesign

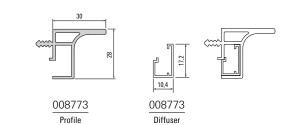




Schüco llumacube showcases a piece of furniture, turns a cabinet into a stage, and adds ambience to a room. A frame with continuous light profile is mounted on a carcase as a unit to create ambient spaces with indirect lighting. Power is supplied via the corner cleats with just one cable outlet. This adds a homely touch to the kitchen, highlights design features in the bathroom, illuminates shelves with indirect lighting, and turns ornaments in a display cabinet into showpieces.

26 Shelf systems

Schüco Ilumacube shelving system







Benefits

- Frame is mounted in front of a carcase as a unit
- Just one cable outlet
- Integrated power supply via the corner joint
- Light output not immediately visible

Shelf systems

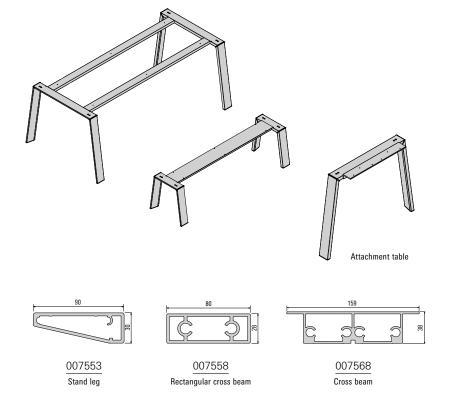
Schüco Cone stand system

Slender yet robust



Schüco Cone stand system








Benefits

- High-quality stand system
- Concealed connections
- Can be a table, bench and sideboard substructure or attachment table
- Easy to assemble

Schüco Frame stand system

Sophisticated straight lines

L.



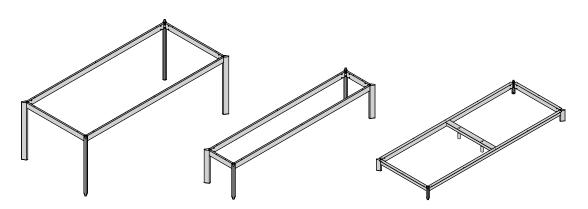
Benefits

- High stability
- Clear language of form
- Can be used as a table, bench and furniture substructure or attachment table



furnishings nicely.

Schüco Frame stand system









26,5

007581 Stand leg

007587 Centre cross beam

70



 $\frac{007578}{\text{Cross beam}}$

65



007595

Base cross beam

Schüco Stair furniture leg



Lightness meets stability. You don't notice the robustness of Schüco Stair at first glance. It adds a complementary, slimline and elegant finish for a piece of furniture and also looks impressive as a table leg.

Benefits

- Individual, slimline units convey a light, airy impression
- Height adjustment to level out unevenness of the ground
- Can be positioned under the piece of furniture in various ways



The Schüco plinth system adds an attractive finish to a kitchen. The high-quality aluminium plinth system features a high-tech appearance, with sophisticated technology

that ensures optimum air circulation.

Benefits

High-quality aluminium designVariable height and length

Easy to attach to the kitchen base feet

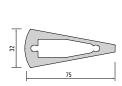
Plinth system



Furniture leg / Plinth system

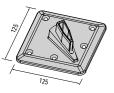
Schüco Stair furniture leg





Kit

008692 Profile



565 466 Bracket



565 457 End cap



Plinth system



010752 Plinth cover, top



≝**_**6 . Ø 6 650 002





27

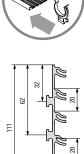


5

Angled bracket

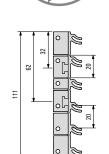


530 097 Installation clips

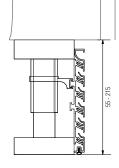




Plastic clip support



530 087 Plastic clip support, right/left



Ventilation cross-section: 54-490 cm²/m



Schüco Divaro design cover

Light and shadow

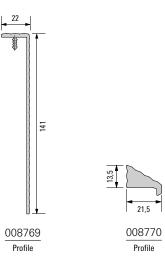


The Schüco Divaro design cover opens up completely new front views and creates both a visual and tactile experience. It lifts the overall appearance of a piece of furniture and living space, adding that certain *je ne sais quoi*. Elegant aluminium, an intriguing relief structure and wide range of options come together to form this design cover. A screw fixing is located at the bottom to make it easy to attach a handle.



Handle systems

Schüco Divaro design cover



Benefits

- Elegant relief structure
- Can be arranged individually
- Integrated screw fixing for attaching a handle
- A design feature that goes far beyond the possibilities of a pull grip





Handlebars

Pleasing to the touch

Handlebars are a key feature in the overall impression of a kitchen, living room or piece of furniture. They are equally as effective as a discreet detail or striking design feature that gives the entire piece that special something.









Details make all the difference

Benefits

- Exclusive design
- Bespoke
- Anodising of individual handlebars

37

Handle systems

Handlebars

Playing with shapes

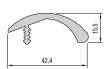


Whether straight, curved, combined with different contours or intriguing surface textures – find the perfect handlebar to suit your personal taste and style.





Handlebars

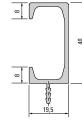


006874 Kanza profile



004699

Ladeo profile



33

007956

Profile

][

35

42

006899

Divido profile

18,9

004457 Reta profile



004370 Profile



004047

Profile

7.7

005177

Profile

Ξ 19.5

≂[]

005156

Profile











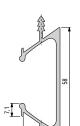
Ħ



=







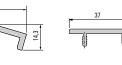
33

19,5

004063

Profile

005185 Profile



39

005977

Kontur profile

23,2

567 660

Denza profile

005141

Profile

璬

15,1

22,5

006196*

0

Profile

45,5

005819

Profile

005736

Profile

=

19.5

005192

Profile

Handlebar 006196 is available from stock in silver, polished stainless steel and anodised black in packing units of 20.

*Made-to-measure handlebars are available as packing units in the standard lengths 295 – 1195 mm.





Concealed handlebars

More than meets the eye



Yes to design, but with a discreet elegance. Concealed handlebars are the perfect answer to this. They maintain the flush look while their elegant profile face widths appear discreetly.

Benefits

- Handle-free appearance
- Maximum functionality
- Straight alignment

Handle recess

When less is more

Handle recesses become one with the front panel. They make a statement while slotting in flush with the unit. They are technically perfect, with outstanding quality and ergonomics.

Benefits

- Can be produced in any length
- End caps are simply pushed on



Concealed handlebars





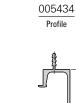
=

Profile

004617 Profile

005489 Profile

11,2



=

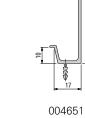
16,8

004678

Profile

₽

ł





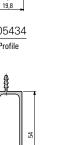
54,2

Profile



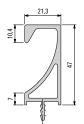
005350 Profile

005531









005317 Profile for 19 mm front depth

565 847.01 End cap for 005317, left silver

565 847.02 End cap for 005317, right silver

565 847.03 End cap for 005317, left stainless steel look

565 847.04 End cap for 005317, right stainless steel look



Recessed handles



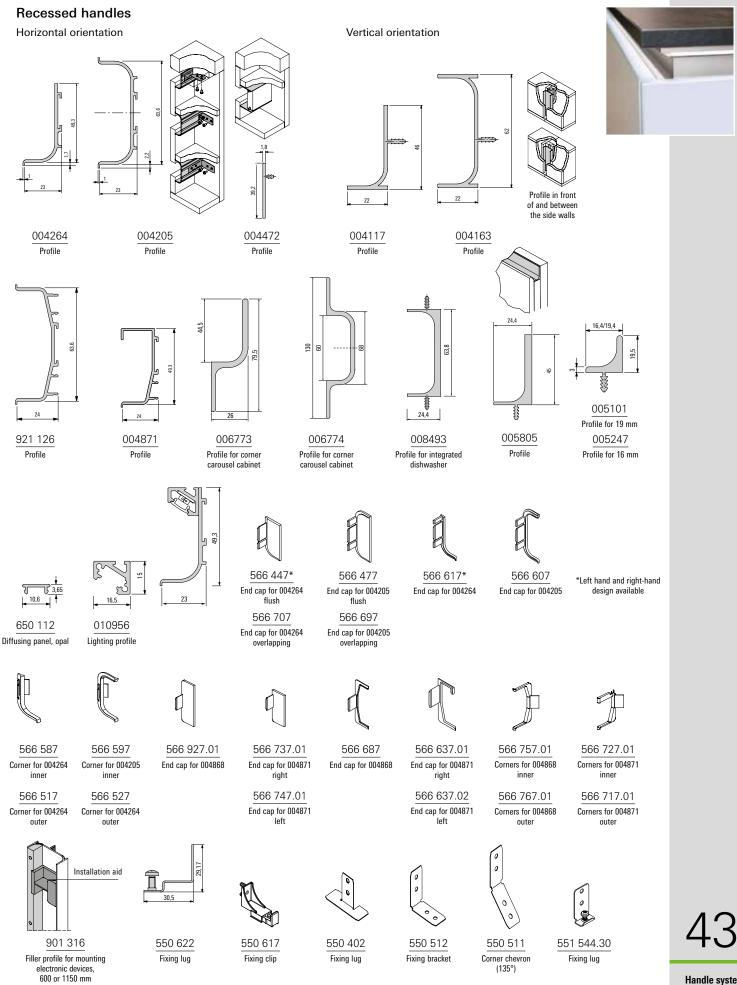




With their minimalist, unembellished nature, recessed handles are perfect for handle-free style. Technically perfect and ergonomic, they meet the need for top quality and convenience.

Benefits

- Complete accessories in high-quality, painted design
- Profiles available for the corner carousel cabinet and integrated dishwasher
- End caps and inner and outer corners are available
- Corner chevron for 135° solutions
- LED light strip option
- Integrated cable duct



Glass frame systems

Form meets function



The creative arrangement options and different surface finishes turn these glass frame systems into real design features. They add a special, elegant touch to any room, wherever and however they are arranged. Available in different profile cross-sections and surface finishes. The new retaining profile, which can be used in conjunction with the new glass frame profiles 010737 and 010833, makes it easier to insert the fittings without extensive carcase work.

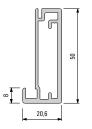
Benefits

- Particularly elegant look
- Different profile cross sections available
- Can be installed as a top-hung, side-hung, double or sliding door

Glass frame systems

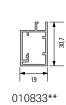


008407 Graphic profile



008123 Profile





Profile

20,6

008192

Profile

20.

004600

Profile

22

010737* Profile





550 764.98 Corner cleat

13



Corner cleat



532 917


PEVA rattle protection

* For Salice Air fitting ** For Grass Tiomos H, T-Slim fittings



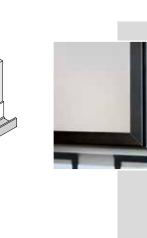
650 010

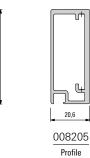






45





6

50

20.6

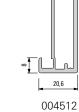
004525

Profile

20,6

923 051

Profile



45

) <u>e</u>

17.5

50

005123

Pull grip

Profile

Gasket for profile 008192

Glass frame profiles – bonded panes

They look as if they are floating

Lightness and transparency are on trend. The frame profiles for furniture fronts are perfect for this. Its bonded panes or a mount with a clear glass pane create a unit that appears to float.



Benefits

- Exclusive look
- Bonded glass panes provide invisible support for the frame

Edge and front frame profiles

The best protection

A decorative feature that protects. The design of the aluminium profiles is stylish, while their functionality is extremely practical, with high stability and concealed mitres.

Benefits

- Attractive edge cover
- Narrow visible surfaces

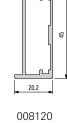


Glass frame profiles - bonded panes



008109

Profile

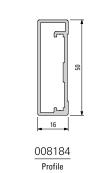






008141 Profile

20,2





110 040 15 mm adhesive strip

550 341.01 Sleeve for handle hole

110 041 35 mm adhesive strip

Edge and front frame profiles



005035 Profile

005017 Profile




005030 Profile



33



005025 Profile





Schüco Kreativo wall system

Creativity without limits



Schüco Kreativo adds a special touch of character to entire rooms, creating structure in the kitchen, living room and office alike. Depending on requirements, a wide selection of practical, attractive accessories is available.

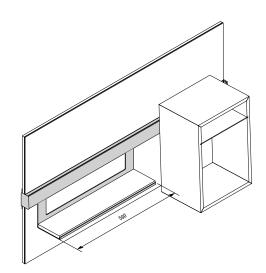
Benefits

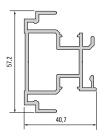
- Open display
- High flexibility
- Optional lighting possible

48

Midway and wall systems

Schüco Kreativo wall system





35,1 19,6

008569 Base support

008573 Panel support

553 847.66

End cap, left

553 857.66 End cap, right



928 162 Cover strip

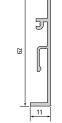
<u>7, 3,65</u> ∣

য 10,6

650 112

Opal dispersing lens

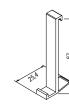
157,4



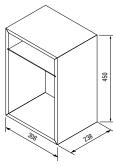
008576 Cover and support strip

928 431

Shelf base



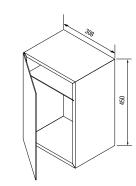
928 164 Hook



008580

250 mm mounting rail

928 411 Box, open



928 432 Box with door



139



Midway system 16

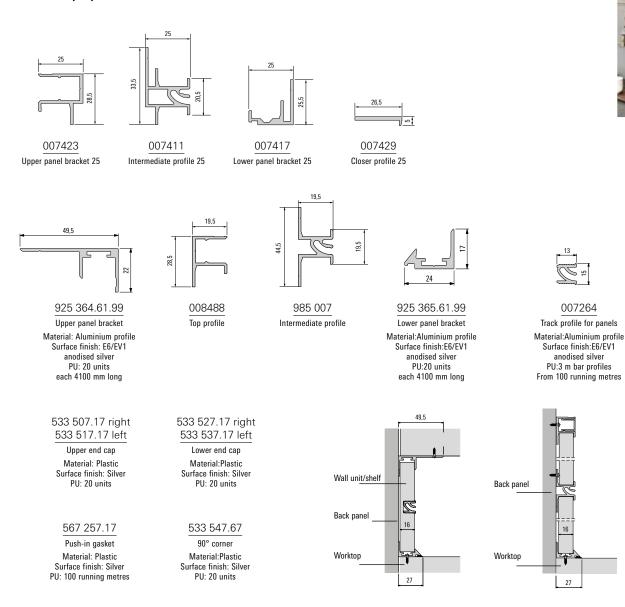
Cast from the same mould







Midway system 16





- Smooth transitions between worktop and wall cladding
- Durable even under extreme conditions
- Seals prevent moisture ingress
- Simple installation without drilling holes in the wall
- Use of 16 mm thick panels
- Versatile accessories available

Midway system 4-18

A real "all-rounder"



With the midway system 4-18, the rear wall is also incorporated in the overall room design. A choice of timber or glass infills with a material thickness of up to 18 mm can be used. The available LED lighting creates more atmosphere. The range of different accessories are practical additions.

- For material thicknesses from 4 to 18 mm
- LED lighting possible
- Can be used as midway cladding and wall panels
- Versatile accessories available



The panel system meets many different requirements for individual use, and its attractive appearance always enhances different living spaces. The accessories can be used in a number of different ways and can hold heavy objects too.



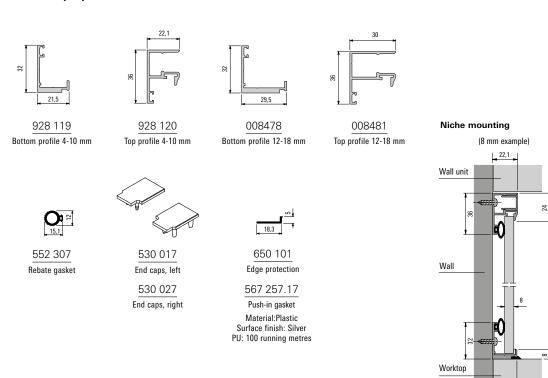
Midway and wall systems

Benefits

- Panels from 16 to 21 mm can be used
- A number of usage options in the living and working environment
- Easy to install without special tools
- Versatile accessories

Panel system

Midway system 4-18



Panel system



008373





12

008376 Profile

008225 Groove cover profile

13,5

銐

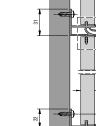
30

008375

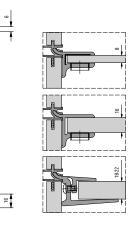
Profile



007885 End plate



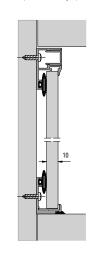
Ŧ



21,5



(10 mm example)



Wall-mounted installation

Schüco Groove hanging rail



The Schüco Groove hanging rail is at the heart of the versatile accessories. With its discreet look, it can hold any item you need to grab quickly. The lighting above gives it a pleasant radiance.

Schüco Groove wall attachment profile

Smooth transitions

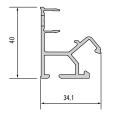
The Schüco Groove closer profile creates an attractive connection between the rear wall and worktop. The lighting adds additional drama.



54 Midway and

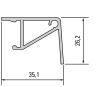
wall systems

Schüco Groove hanging rail



008534

Hanging rail



008543

Cover



4.9

650 103

Dispersing lens

553 827 End caps, left 553 817 End caps, right



Benefits

- Elegant design
- LED strip adds attractive lighting accents
- Works perfectly with the Schüco Groove wall attachment profile
- Versatile accessories available

Schüco Groove wall attachment profile





008555 Wall attachment profile 2

650 107 Plastic basic profile

14,9

650 103

Dispersing lens



553 767 End caps for wall attachment profile 2, left

553 757 End caps for wall attachment profile 2, right



553 797 90° corner piece for wall attachment profile 2



Benefits

- Stylish design feature for any kitchen
- Integrated LED lighting
- Can be installed on the wall or worktop



Accessories for midway and wall systems

We've thought of everything






Where do you put all those kitchen utensils? This will no longer be an issue thanks to our range of accessories which covers everything – from knife block and roll holder through to hook rail, and much more.

Benefits

- Perfectly tailored to the Schüco Groove hanging rail and the midway systems
- Varied range to meet any requirement
- High quality and stability
- Accessories suitable for the Linero holding rail

Midway and wall systems

Accessories for midway and wall systems



Midway and wall systems

Schüco Spaceline drawer organiser

The joy of organisation



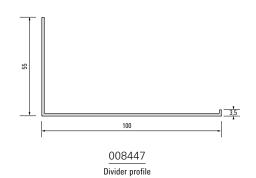
Huge impact with little effort. Schüco Spaceline organises drawers in a number of different ways with just a few individual components. You can quickly put together large compartments, small compartments, and combinations thereof in any way you like.




System components

Schüco Spaceline drawer organiser







Benefits

- Just a few components can fully equip the drawers
- Flexible layout
- High-quality combination of materials



300 mm

600 mm



1200 mm

Schüco Tara storage recess

Two in one



The first benefit: Schüco Tara stores all the kitchen utensils that need to be stowed away. The second benefit: It is fully integrated in the work surface, taking up no space.

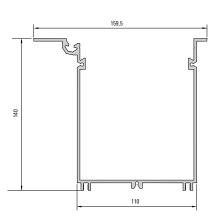
Benefits

- More storage space
- High functionality
- Easy to install
- Easy to retrofit

System components



Schüco Tara storage recess



008558 Trough



 $\frac{008562}{\text{Cover}}$







553 850 Partition wall

928 416 End bracket

<u>566 787</u> Gasket cord ø 4.0 mm

650 111 Bracket



553 802 Worktop tray



928 410 Bottle holder

Lighting profile

Highlight

We all know that light gives each room a special ambience. Indirect lighting creates a comfortable, warm environment, making a kitchen look homely or providing functional lighting when placed correctly. The lighting profiles can be positioned both in the wall unit and in a recess.

Benefits

- Discreet design
- Functional and ambient lighting



CD and DVD rack

Practical, quick and easy

You can quickly and easily organise and find the CD or DVD you're looking for. The racks can be expanded as required and integrated in any furniture system.

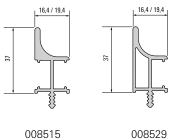
Benefits

- Easy organisation of your CDs and DVDs
- Can be integrated in any furniture system
- Can be expanded as required





Lighting profile





008529 Profile for 16 mm 008518 Profile for 19 mm

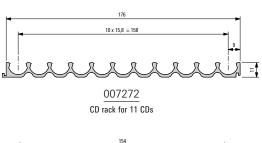


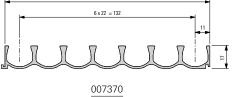


Opal dispersing lens



CD and DVD rack





DVD rack for 7 DVDs





Connecting profiles for worktops

Chic and neat

Aluminium connecting profiles are the perfect solution for small offsets at an intersection between two rounded worktops. This eliminates the need for mitred and shaped cuts.

Benefits

- Clean connections at corner joins
- No need for mitre cuts
- Can be used on the right and left

Carcase corner cleat profiles

Perfectly concealed

Want that perfect finish for your mitred edges? Look no further – carcase corner cleat profiles can fill this gap and provide an additional design feature.

Benefits

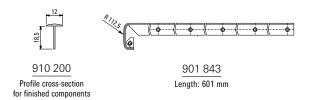
- Function meets elegant design
- Streamlined design





System components

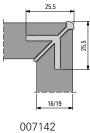
Connecting profiles for worktops



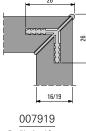




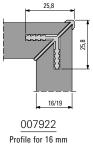
Carcase corner cleat profiles



Profile for 19 mm



Profile for 16 mm 007934 Profile for 19 mm



007922 Profile for 16 mm 007941 Profile for 19 mm





65


Ventilation grille

Well ventilated – always

In addition to meeting technical and functional requirements, the ventilation grilles feature an attractive design, and are robust and easy to clean.

Benefits

- Can be adapted to suit any furniture design
- High-quality, robust, easy-care material
- Easy to install and dismantle



Roller shutter systems

Rolling on quietly

As it should be – silent, easy and technically perfect – these roller shutter systems meet all your needs. Up and down, horizontally and vertically. They also look great to boot!

Benefits

- Smooth operation
- Horizontal and vertical installation possible





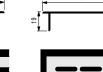
Ventilation grille



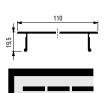
921 531

Rectangular, 30 x 6 mm


Ventilation cross-section: 313 cm²/m



921 571 Oval, 30 x 6 mm Ventilation cross-section: 358 cm²/m



921 541 Rectangular, 30 x 5.7 mm Ventilation cross-section: 496 cm²/mm



52, 84, 104

921 310 / 921 320 / 921 330 Width = 52, 84 and 104 mm Variable length up to 1000 mm



Roller shutter systems

Shutter design



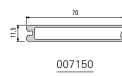
D, J-3

Retaining profile

007179 Slat profile, smooth



565 907.05 Slat end cap, left 565 907.06 Slat end cap, right



End profile

End profile 12 551 947.03 End cap for profile, right





Unit accessories





008255 Guide profile for counterbalance, 19 mm, unit side

925 063 Guide profile for spring mechanism, 19 mm, unit side



54

008233 Cover profile

61

20



011107 Cover profile



650 079 Plastic guide track

552 677.03 Cover cap for guide profile 008255, left

552 677.04 Cover cap for guide profile 008255, right





Notes

Your area sales manager will be happy to give you more information about stock availability, sizes, purchase quantities etc. Many of our collection articles, colours and sizes can be produced for you on an order-specific basis. We will be happy to advise you about minimum order quantities, delivery times and available stock.

P4507/EN/04.22/Printed in Germany We reserve the right to make changes and to correct errors. Products may differ from illustrations.

The "Schüco" logo and other logos are protected in Germany and various international markets. Detailed information is available on request.

Changing living spaces



Schüco supplies a range of room design and furniture systems which meet all the requirements for openness, transparency and multifunctionality, while following the latest living and style trends. Sophisticated product concepts are the perfect foundation for dissolving space limitations, furnishing rooms and allowing new spaces to merge. The systems can be combined and expanded in any way you like. The range also features an extensive choice of accessories for all types of application in various living environments.

Schüco - System solutions for windows, doors and façades

Based in Bielefeld, the Schüco Group develops and sells system solutions for windows, doors and façades. With 6330 employees worldwide, the company strives to be the industry leader in terms of technology and service both now and in the future. In addition to innovative products for residential and commercial buildings, the building envelope specialist offers consultation and digital solutions for all phases of a building project – from the initial idea through to design, fabrication and installation. Schüco works with 10,000 fabricators and 30,000 architectural practices, as well as construction professionals who commission buildings around the world. Founded in 1951, the company is now active in more than 80 countries and achieved a turnover of 1.995 billion euros in 2021. For more information, visit **www.schueco.com**

scнѿсо